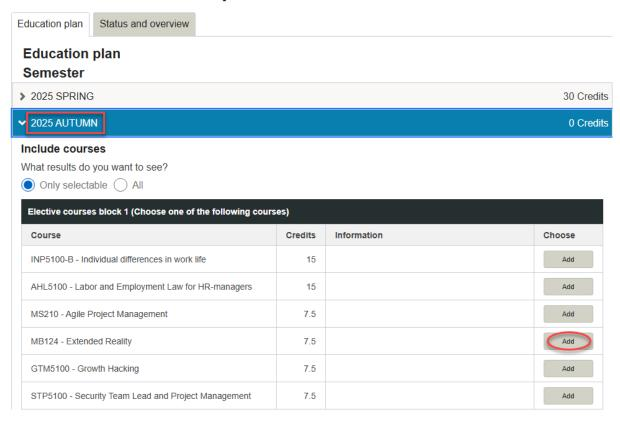
#### How to select elective courses in Studentweb

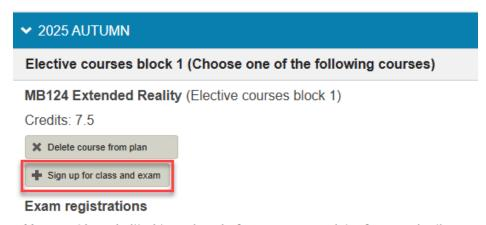
Open your education plan under the tab Studies.

Scroll down to the next semester (2025 AUTUMN). Select one course from block 1.

## Master in Human-Computer Interaction



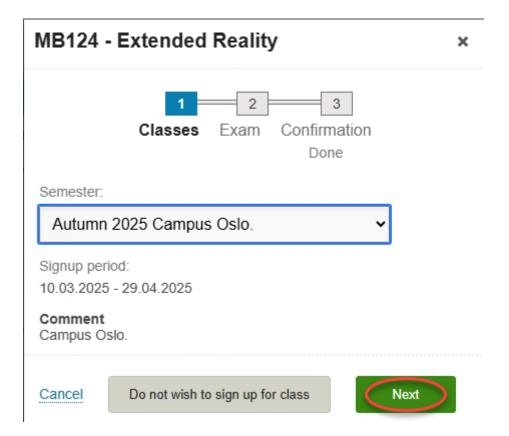
After you have selected a course, you need to register for class. NB! You have not secured a spot in the course unless you have registered for class! Click on Sign up for class and exam or Delete course from plan if you want to select another course.



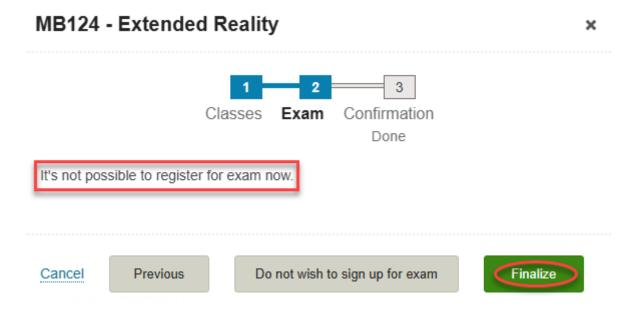
You must be admitted to a class before you can register for examination.

> Show all details

Click on Next.



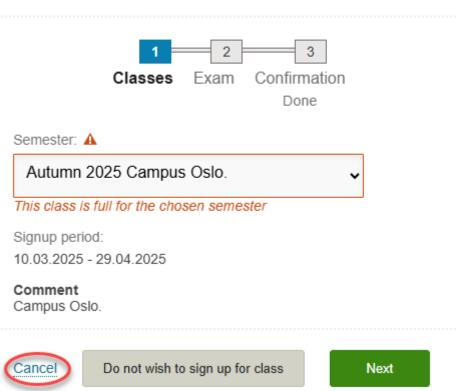
You don't sign up for the exam at this point. You will do that once you register for the autumn semester later this year. Click on *Finalize*.



All courses have a limited number of available places. If the course you have chosen is full, you will need to delete the course from your plan and select another one. You MUST have been granted admission for class in order to have secured a spot.



×



# Elective courses block 1 (Choose one of the following courses)

### MB124 Extended Reality (Elective courses block 1)

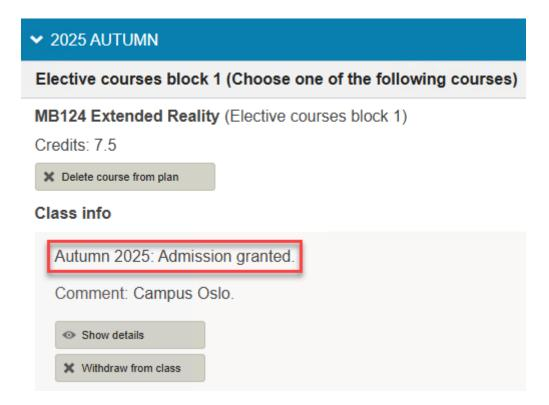


### Exam registrations

You must be admitted to a class before you can register for examination.

> Show all details

After you have registered for class, you will get a confirmation, and you will find the course in your education plan.



Repeat these steps for block 2-4. You will need to register for class on every course in order to be granted a place on each course.

**NB!** You may only select one course from each block. If you select a course that is taught over two blocks (all courses of 15 ECTS) you may not select another course from those two blocks. Example: AHL5100 is taught over blocks 1 and 2, that means that you are not supposed to select a course from block 2, but in blocks 3 and possibly 4.